## SONY

**KDF-E42A10 KDF-E50A10** 

# **Quick Setup Guide**

For further information, see the operating instruction supplied with the TV Please retain this guide for your future reference.

Please follow the steps to setup your TV:



## **Running Initial Setup**

**1** Press  $\bigcirc^{\text{TV POWER}}$  to turn on the TV. The Initial Setup screen appears.



**2** Press  $\blacklozenge$  or  $\blacklozenge$  to highlight the on-screen display language. Then press (+). The message "First please connect

cable and/or antenna" appears. This may require 50+ minutes for completion and "Start auto program now?" appears.

**3** Press (+) (Yes) to start Initial Setup.

Initial Setup automatically creates a list of receivable channels from both VHF/UHF antenna and cable TV channels if both sources are connected.

Analog Channels Found: 30 Digital Channels Found: 12 Cancel

When Initial Setup is complete, the TV will display the total number of analog channels and the total number of digital channels found.

**4** Press (+) to exit this screen.

### To run Auto Program again at a later time

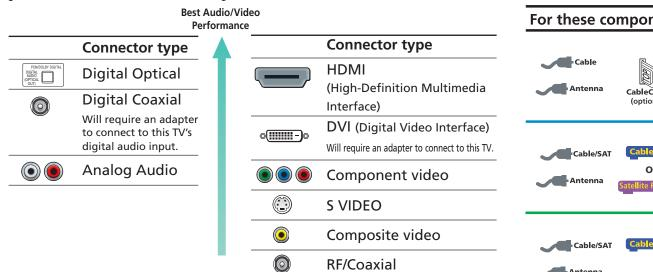
Refer to the manual on "Initial Setup" and "Auto Program" sections.



### **Connecting Your TV**

### Making Audio/Video Connections

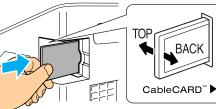
Your new TV includes various types of video inputs and two types of audio jacks; composite-RCA type and digital audio (optical). Use the outputs/inputs that are available on your components that provide the best video/audio performances:



### Activating CableCARD<sup>™</sup> Service

Before you can use CableCARD service, you need to insert the CableCARD device (supplied by your cable provider) and activate the service.

- 🖉 Inserting the CableCARD incorrectly may result in permanent damage to the card and the TV.
- 🔎 The connection diagrams shown in the reverse side are recommendations only; other possible solutions may exist. Connections that include an AV receiver can often be complex, so check your AV receiver's
- instruction manual for additional details
- ▲ See the "Cables Required" chart that appears with the diagram to determine which cables you'll need. Depending on the components you plan to connect, you may need to purchase extra cables.



#### 3 **Programming the Remote Control**

The remote control is preset to operate Sony brand video equipment.

Programmable Code Number
772
601 (Sony Dream System)
801 (Sony Satellite Receiver)

Follow the steps below to program your TV's remote control to operate the non-Sony video equipment.

Find the three-digit code for your equipment from the "Manufacturer's Codes" listed on right. If more than one code number is listed, try entering from the code listed first.

> **1** Press and hold the  $\stackrel{\text{\tiny DM}}{=}$  ,  $\stackrel{\text{\tiny DM}}{=}$  or  $\stackrel{\text{\tiny BM}}{=}$  FUNCTION button you want to program on the remote control and press the 📎 button simultaneously.

The selected FUNCTION button (  $\stackrel{\text{\tiny DVR}}{=}$  ,  $\stackrel{\stackrel{\text{\tiny DVR}}{=}}{=}$  ) will flash.

- **2** Enter the three-digit manufacturer's code number using the 0-9 buttons while the button is lit. If code is not entered within 10 seconds, you must perform the step 1 again.
- 3 Press in button.

When programmed correctly, the selected FUNCTION button will flash twice, and when not, it flashes five times.

#### To check if the code works

Aim your TV's remote control at the equipment, and press the green button. If the equipment responds, the programming is completed. If not, try the next code listed.

 $\cancel{1}$  If no code is input within the above specified time, or an invalid or incorrect code number is input, the remote control automatically goes back to the previous setting.

🔎 In some cases, you may not be able to program your remote control to operate other equipment. In such cases, use the equipment's own remote control.

🖉 Removing the batteries or dead batteries may cause the programmed codes to be lost and revert back to the factory setting. Reprogramming the codes may be necessary.

### Manufacturer's codes

Cable/SAT

Cable/SAT

Cable/SA

0

Manufacturer

Code

332 302, 332

319, 317

309, 308

304, 338, 3

341, 312, 3

314, 336, 3

319, 320,

318, 341

330, 335

329, 304, 3

309, 308

346, 347

332

338

332

309, 335

305, 304

322, 339, 340

306, 304, 305, 338

309, 305, 304, 330, 314, 336, 337

314, 336, 337, 345,

314, 336, 332, 337

332, 305, 330, 335,

308, 309, 310

314, 336, 337

323, 324, 325, 326

308, 309, 306, 307

325, 338, 321

314, 336, 337

309, 308

305, 304

308, 309

324, 338

330, 335

327, 328

I.Ward) 338, 327 338

314 322, 313, 321

308, 309, 310

304, 305, 308, 309,

311, 312, 313, 310,

309, 330, 328, 335,

312, 313, 321, 335, 323, 324, 325, 326

327

317

308 308, 309, 306

338

332

304

	Broksonic
	Canon
	Citizen
	Craig
755	Curtis Mathes
758	Daewoo
756	DBX
757	Dimensia
761	Emerson
753	
757	Fisher
752, 778	Funai
755	General Electric
758	Go Video
754	Goldstar
760	Hitachi
	Instant Replay
s	JC Penney
Code	JVC
765	
766	Kenwood
	LG
	LXI (SEARS)
Code	Magnavox
767	Marantz
776	Marta
775	Memorex
777	Minolta
774	Mitsubishi/MGA
773	Multitech
768	NEC
	Olympic
1 11 14	
mho l'Inits	Optimus
mbo Units	Optimus Orion
nbo Units Code	Orion
	Orion Panasonic
<b>Code</b> 772, 771, 770	Orion Panasonic Pentax
<b>Code</b> 772, 771, 770	Orion Panasonic Pentax Philco
Code     772, 771, 770     Y System	Orion Panasonic Pentax Philco Philips
Code     772, 771, 770     7 System     Code	Orion Panasonic Pentax Philco Philips Pioneer
Code     772, 771, 770     Y System	Orion Panasonic Pentax Philco Philips Pioneer Quasar
Code     772, 771, 770     7 System     Code	Orion Panasonic Pentax Philco Philips Pioneer
Code     772, 771, 770     7 System     Code	Orion Panasonic Pentax Philco Philips Pioneer Quasar
Code     772, 771, 770     7     System     Code     601, 602, 603, 604	Orion Panasonic Pentax Philco Philips Pioneer Quasar RCA/PROSCAN Realistic
Code     772, 771, 770     7     System     Code     601, 602, 603, 604     Code	Orion Panasonic Pentax Philco Philips Pioneer Quasar RCA/PROSCAN Realistic Sansui
Code     772, 771, 770     7     System     Code     601, 602, 603, 604     Code	Orion Panasonic Pentax Philco Philips Pioneer Quasar RCA/PROSCAN Realistic Sansui Samsung
Code     772, 771, 770     7     System     Code     601, 602, 603, 604     Code	Orion Panasonic Pentax Philco Philips Pioneer Quasar RCA/PROSCAN Realistic Sansui Sansui Sanyo
Code     772, 771, 770     ' System     Code     601, 602, 603, 604     Code     764	Orion Panasonic Pentax Philco Philips Pioneer Quasar RCA/PROSCAN Realistic Sansui Samsung
Code     772, 771, 770     ' System     Code     601, 602, 603, 604     Code     764     Code	Orion Panasonic Pentax Philco Philips Pioneer Quasar RCA/PROSCAN Realistic Sansui Sansui Sanyo Scott
Code     772, 771, 770     ' System     Code     601, 602, 603, 604     Code     764     Code     301, 302, 303	Orion Panasonic Pentax Philco Philips Pioneer Quasar RCA/PROSCAN Realistic Sansui Sansui Sanyo
	756   757   761   753   757   752, 778   755   758   754   760   S   Code   765   766   765   766   767   775   777   774   773

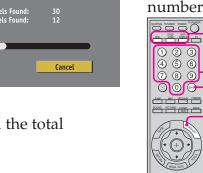
เพลานเล้น	ier s coues	Manufactur
		Broksonic
DVD Players		Canon
Manufacturer	Code	Citizen
Sony	751	Craig
General Electric	755	Curtis Mathes
Hitachi	758	Daewoo
JVC	756	DBX
Magnavox	757	Dimensia
Mitsubishi	761	Emerson
Panasonic	753	
Philips	757	Fisher
Pioneer	752, 778	Funai
RCA/PROSCAN	755	General Electric
Samsung	758	Go Video
Toshiba	754	Goldstar
Zenith	760	Hitachi
		Instant Replay
DVD Changer	s	JC Penney
Manufacturer	Code	JVC
Sony	765	
Panasonic	766	Kenwood
		LG
DVD/VCR Cor	nbo Units	LXI (SEARS)
Manufacturer	Code	Magnavox
Sony	767	Marantz
Broksonic	776	Marta
JVC	775	Memorex
Panasonic	777	Minolta
Samsung	774	Mitsubishi/MGA
Toshiba	773	Multitech
Zenith	768	NEC
		Olympic
HDD/DVD Co	mho Unite	
		Optimus Orion
Manufacturer	Code	Orion
Manufacturer Sony		Orion Panasonic
	Code	Orion Panasonic Pentax
Sony	<b>Code</b> 772, 771, 770	Orion Panasonic Pentax Philco
Sony 5.1ch DVD AV	Code 772, 771, 770 / System	Orion Panasonic Pentax Philco Philips
Sony 5.1ch DVD AV Manufacturer	Code 772, 771, 770 / System Code	Orion Panasonic Pentax Philco Philips Pioneer
Sony 5.1ch DVD AV	Code 772, 771, 770 / System	Orion Panasonic Pentax Philco Philips Pioneer Quasar
Sony 5.1ch DVD AV Manufacturer	Code 772, 771, 770 / System Code	Orion Panasonic Pentax Philco Philips Pioneer
Sony 5.1ch DVD AV Manufacturer Sony (DAV) AV Receivers	Code     772, 771, 770     / System     Code     601, 602, 603, 604	Orion Panasonic Pentax Philco Philips Pioneer Quasar RCA/PROSCAN
Sony 5.1ch DVD AV Manufacturer Sony (DAV) AV Receivers Manufacturer	Code 772, 771, 770 / System Code	Orion Panasonic Pentax Philco Philips Pioneer Quasar
Sony 5.1ch DVD AV Manufacturer Sony (DAV) AV Receivers	Code     772, 771, 770     / System     Code     601, 602, 603, 604     Code	Orion Panasonic Pentax Philco Philips Pioneer Quasar RCA/PROSCAN
Sony 5.1ch DVD AV Manufacturer Sony (DAV) AV Receivers Manufacturer Sony	Code     772, 771, 770     / System     Code     601, 602, 603, 604     Code	Orion Panasonic Pentax Philco Philips Pioneer Quasar RCA/PROSCAN Realistic
Sony 5.1ch DVD AV Manufacturer Sony (DAV) AV Receivers Manufacturer Sony VCRs	Code     772, 771, 770     / System     Code     601, 602, 603, 604     Code     764	Orion Panasonic Pentax Philco Philips Pioneer Quasar RCA/PROSCAN Realistic Sansui
Sony 5.1ch DVD AV Manufacturer Sony (DAV) AV Receivers Manufacturer Sony VCRs Manufacturer	Code     772, 771, 770     / System     Code     601, 602, 603, 604     Code     764     Code     Code	Orion Panasonic Pentax Philco Philips Pioneer Quasar RCA/PROSCAN Realistic Sansui Samsung
Sony 5.1ch DVD AV Manufacturer Sony (DAV) AV Receivers Manufacturer Sony VCRs Manufacturer Sony	Code     772, 771, 770     / System     Code     601, 602, 603, 604     Code     764     Code     301, 302, 303	Orion Panasonic Pentax Philco Philips Pioneer Quasar RCA/PROSCAN Realistic Sansui Sansui Sanyo Scott
Sony 5.1ch DVD AV Manufacturer Sony (DAV) AV Receivers Manufacturer Sony VCRs Manufacturer Sony Admiral (M. Ward)	Code     772, 771, 770     / System     Code     601, 602, 603, 604     Code     764     Code     301, 302, 303     327	Orion Panasonic Pentax Philco Philips Pioneer Quasar RCA/PROSCAN Realistic Sansui Sanyo Scott Sharp
Sony 5.1ch DVD AV Manufacturer Sony (DAV) AV Receivers Manufacturer Sony VCRs Manufacturer Sony	Code     772, 771, 770     / System     Code     601, 602, 603, 604     Code     764     Code     301, 302, 303	Orion Panasonic Pentax Philco Philips Pioneer Quasar RCA/PROSCAN Realistic Sansui Sansui Sanyo Scott

Ivianulaciu	iers coues	Manufactur
DVD Players		Broksonic
-		Canon
Manufacturer	Code	Citizen
Sony	751	Craig
General Electric	755	Curtis Mathes
Hitachi	758	Daewoo
JVC	756	DBX
Magnavox	757	Dimensia
Mitsubishi	761	Emerson
Panasonic	753	Fisher
Philips	757	Funai
Pioneer	752, 778	
RCA/PROSCAN	755	General Electric
Samsung	758	Go Video
Toshiba	754	Goldstar
Zenith	760	Hitachi
		Instant Replay
DVD Changer	s	JC Penney
Manufacturer	Code	JVC
Sony	765	
Panasonic	766	Kenwood
		LG
DVD/VCR Con	nbo Units	LXI (SEARS)
Manufacturer	Code	Magnavox
Sony	767	Marantz
Broksonic	776	Marta
JVC	775	Memorex
Panasonic	777	Minolta
Samsung	774	Mitsubishi/MGA
Toshiba	773	Multitech
Zenith	768	NEC
		Olympic
HDD/DVD Cor	mbo Unite	Optimus
		Orion
Manufacturer	Code	Panasonic
Sony	772, 771, 770	Pentax
		Philco
5.1ch DVD AV	/ System	
	-	Philips
Manufacturer	Code	Pioneer
Sony (DAV)		
	601, 602, 603, 604	Quasar
AV Receivers	601, 602, 603, 604	Quasar RCA/PROSCAN
AV Receivers Manufacturer	601, 602, 603, 604	
Manufacturer		RCA/PROSCAN Realistic
Manufacturer <sup>Sony</sup>	Code	RCA/PROSCAN Realistic Sansui
Manufacturer	Code	RCA/PROSCAN Realistic Sansui Samsung
Manufacturer <sup>Sony</sup> VCRs Manufacturer	Code 764 Code	RCA/PROSCAN Realistic Sansui
Manufacturer Sony VCRs Manufacturer Sony	Code 764 Code 301, 302, 303	RCA/PROSCAN Realistic Sansui Samsung Sanyo Scott
Manufacturer Sony VCRs Manufacturer Sony Admiral (M. Ward)	Code 764 Code 301, 302, 303 327	RCA/PROSCAN Realistic Sansui Sansung Sanyo Scott Sharp
Manufacturer Sony VCRs Manufacturer Sony	Code 764 Code 301, 302, 303	RCA/PROSCAN Realistic Sansui Samsung Sanyo Scott

เข้าสาวนาสินใน	iers coues	Manufactur
		Broksonic
DVD Players		Canon
Manufacturer	Code	Citizen
Sony	751	Craig
General Electric	755	Curtis Mathes
Hitachi	758	Daewoo
JVC	756	DBX
Magnavox	757	Dimensia
Mitsubishi	761	Emerson
Panasonic	753	
Philips	757	Fisher
Pioneer	752, 778	Funai
RCA/PROSCAN	755	General Electric
Samsung	758	Go Video
Toshiba	754	Goldstar
Zenith	760	Hitachi
		Instant Replay
DVD Changer	s	JC Penney
Manufacturer	Code	JVC
Sony	765	
Panasonic	766	Kenwood
-		LG
DVD/VCR Con	nbo Units	LXI (SEARS)
Manufacturer	Code	Magnavox
Sony	767	Marantz
Broksonic	776	Marta
JVC	775	Memorex
Panasonic	777	Minolta
Samsung	774	Mitsubishi/MGA
Toshiba	773	Multitech
Zenith	768	NEC
		Olympic
HDD/DVD Cor	mho Units	Optimus
Manufacturer	<u> </u>	Orion
Sony	Code	Orion Panasonic
30119	<b>Code</b> 772, 771, 770	Panasonic
	772, 771, 770	Panasonic Pentax
5.1ch DVD AV	772, 771, 770	Panasonic Pentax Philco
5.1ch DVD AV	772, 771, 770 <b>7 System</b>	Panasonic Pentax Philco Philips
5.1ch DVD AV Manufacturer	772, 771, 770 <b>System</b> Code	Panasonic Pentax Philco Philips Pioneer
5.1ch DVD AV	772, 771, 770 <b>7 System</b>	Panasonic Pentax Philco Philips Pioneer Quasar
5.1ch DVD AV Manufacturer	772, 771, 770 <b>System</b> Code	Panasonic Pentax Philco Philips Pioneer
5.1ch DVD AV Manufacturer Sony (DAV) AV Receivers	772, 771, 770 <b>System</b> Code	Panasonic Pentax Philco Philips Pioneer Quasar
5.1ch DVD AV Manufacturer Sony (DAV) AV Receivers Manufacturer	772, 771, 770 <b>System</b> <b>Code</b> 601, 602, 603, 604	Panasonic Pentax Philco Philips Pioneer Quasar RCA/PROSCAN
5.1ch DVD AV Manufacturer Sony (DAV) AV Receivers	772, 771, 770 <b>/ System</b> Code 601, 602, 603, 604 Code	Panasonic Pentax Philco Philips Pioneer Quasar RCA/PROSCAN Realistic Sansui
5.1ch DVD AV Manufacturer Sony (DAV) AV Receivers Manufacturer Sony	772, 771, 770 <b>/ System</b> Code 601, 602, 603, 604 Code	Panasonic Pentax Philco Philips Pioneer Quasar RCA/PROSCAN Realistic
5.1ch DVD AV Manufacturer Sony (DAV) AV Receivers Manufacturer Sony VCRs	772, 771, 770 <b>System</b> <b>Code</b> 601, 602, 603, 604 <b>Code</b> 764	Panasonic Pentax Philco Philips Pioneer Quasar RCA/PROSCAN Realistic Sansui
5.1ch DVD AV Manufacturer Sony (DAV) AV Receivers Manufacturer Sony VCRs Manufacturer	772, 771, 770 7 System Code 601, 602, 603, 604 Code 764 Code	Panasonic Pentax Philco Philips Pioneer Quasar RCA/PROSCAN Realistic Sansui Samsung
5.1ch DVD AV Manufacturer Sony (DAV) AV Receivers Manufacturer Sony VCRs Manufacturer Sony	772, 771, 770 <b>System</b> <b>Code</b> 601, 602, 603, 604 <b>Code</b> 764 <b>Code</b> 301, 302, 303	Panasonic Pentax Philco Philips Pioneer Quasar RCA/PROSCAN Realistic Sansui Sansui Sanyo Scott
5.1ch DVD AV Manufacturer Sony (DAV) AV Receivers Manufacturer Sony VCRs Manufacturer Sony Admiral (M. Ward)	772, 771, 770 <b>/ System</b> <b>Code</b> 601, 602, 603, 604 <b>Code</b> 764 <b>Code</b> 301, 302, 303 327	Panasonic Pentax Philco Philips Pioneer Quasar RCA/PROSCAN Realistic Sansui Sansui Sanyo Scott Sharp
5.1ch DVD AV Manufacturer Sony (DAV) AV Receivers Manufacturer Sony VCRs Manufacturer Sony	772, 771, 770 <b>System</b> <b>Code</b> 601, 602, 603, 604 <b>Code</b> 764 <b>Code</b> 301, 302, 303	Panasonic Pentax Philco Philips Pioneer Quasar RCA/PROSCAN Realistic Sansui Sansui Sanyo Scott

Sony (DAV)	601, 602, 6
AV Receivers	
Manufacturer	Code

sony	764
VCRs	
Manufacturer	Code
Sony	301, 302, 3
Admiral (M. Ward)	327
Aiwa*	338, 344
Audio Dynamic	314, 337



SONY

Review the following chart to determine which diagram to use to connect the components in your system: Turn off and unplug all components before making connections.

0	1			0							
onents		See reve	rse side	Cabe Cher Lunite sones	Lund WESS Television Setting		STREET BUCH	A CONTRACTOR	and the second second	Order Contraction	0° VCR
CARD ional)	o o vcr	Player	PC A		Video1 - VCR Video 4 - DVD Player PC IN 7 - PC	n/a	n/a	n/a	n/a	ҮРвРк OUT (480i/480p) - TV	Line OUT
le Box Or e Receiver	o o vcr	Player Receiver	В	Direct Tuning Cable Channels Applies to A ~F if CableCARD is used.	Video 1 - AV Receiver Video 4 - DVD Player PC IN 7 - PC	DVD - DVD Audio VCR-VCR TV-Audio from TV Audio-Out to TV Video-Out to TV	Line OUT	Line OUT	n/a	ҮРвРк OUT (480i/480p) - TV	Line OUT (VCR on at all times) Line IN - (Recording) Cable/SAT Box
le Box	o o vcr	Player	C	Direct Tuning Broadcast Channels Applies to A ~ F.	Video 1 - Cable Box Video 3 - VCR Video 4 - DVD Player Video 6 - SAT Box	n/a	RF OUT - VCR Line OUT - TV	HDMI OUT - (HD) Line OUT - (SD)	n/a	ҮРвРк OUT (480i/480p) - TV	Line OUT Line IN (Recording) - SAT Box (SD)
able Box Or Receiver	,	Player Player Receiver component) tal Recorder	D		Video 4 - AV Receiver Video 5 - HD Cable Box / HD SAT Box Video 6 - Digital Rec.	DVD - DVD Audio TV - Audio from TV Audio - Optical from TV Video - Out to TV	YP₀PR Out - TV , RF IN RF OUT - Digital Rec.	HDMI OUT - Digital Rec. YPBPR Out - TV	RF IN (HD) HDMI OUT (HD) - TV Optical Out - AV Receiver	YPBPR OUT (480i/480p) - AV Receive	n/a r
able Box Or Receiver Or DVR	o o vcr	<b>DVD</b> Player	E		Video 1 - VCR Video 4 - DVD Player Video 6 - HD Cable Box	n/a	HDMI OUT (HD) Line OUT - VCR (Video in)	HDMI OUT (HD) Line OUT - VCR	HDMI OUT (HD) Line OUT - VCR	ҮРвРк OUT (480i/480p) - TV	Line OUT Line IN - Cable/SAT Box or DVR (Recording)
le Box Or e Receiver	o o vcr	Sony am System	F		Video 1 - Sony Dream System (Composite or S-Video) Digital Audio Out - Sony Dream System	Video 1 - In from Cable/SAT Box Video 2 - VCR MONITOR OUT - TV Digital Audio - In from T	- VCR - Sony Dream	Line OUT - VCR - Sony Dream System	n/a	n/a	Line OUT - Sony Dream System Line IN - Cable Box (VCR on at all times)

	Manufacturer	Code
	Sylvania	308, 309, 338, 310
_	Symphonic	338
-	Tashiro	332
_	Tatung	314, 336, 337
	Teac	314, 336, 338, 337
	Technics	309, 308
	Toshiba	312, 311
_	Wards	327, 328, 335, 331 332
7,	Yamaha	314, 330, 336, 337
	Zenith	331

Manufacturer	Code
Sony	230
Hamlin/Regal	222, 223, 224, 225, 226
Jerrold/ General Inst./ Motorola	201, 202, 203, 204, 205, 206, 207, 208, 218, 222
Oak	227, 228, 229
Panasonic	219, 220, 221
Pioneer	211, 214, 215
Scientific Atlanta	209, 210, 211
Tocom	216, 217
Zenith	212, 213

#### Satellite Receivers Manufacturer Code

manactarer	couc
Sony	801
Dish Network	810
Echostar	810
General Electric	802
Hitachi	805
Hughes	804
Mitsubishi	809
Panasonic	803
Philips	811
RCA/PROSCAN	802, 808
Toshiba	806, 807
Samsung	812

\* If an Aiwa VCR does not work even though you enter the code for Aiwa, enter the code for Sony instead.

### Notes on your new TV

- **Projection Lamp:** Periodic replacement of the projection lamp will maintain the picture quality. See Replacement Lamp section of the manual.
- **Wide Mode:** Selecting appropriate screen mode will increase enjoyment of your TV viewing.

When watching a Standard Definition source (4:3 aspect ratio) on this TV, you will see bars on both the left and right sides of the screen. Press the WIDE button on your remote to cycle through different screen modes to fill the screen in various ways. (Wide Zoom enlarges the center, Normal is how your TV receives the signal, Full stretches horizontally and Zoom enlarges the image proportionately to fill the screen.)

When watching a High Definition source (16:9 aspect ratio) on this TV, you will see screen filled with a image. Press the WIDE button on your remote to toggle through different screen modes, especially zooming in to the center of the screen. (Wide Zoom enlarges the center, Full displays the image at its original size, Zoom enlarges the image proportionately to fill the screen.)

When the TV receives a 720p or 1080i formatted signal, the Normal mode is not available. See Using WIDE Button section of the manual.

∠ If you feel the images on the screen is stretched, press the WIDE button to select a different screen mode.

